The Winning Force



FIBER LASER

Technologies

HD-F / HD-FL HD-FS HDF-BH HD-FA HD-FO



- Easy to Use
- High Quality Cutting
- Low Energy Consuptior
- Faster
- Efficient
- Winning
- Ergonomic





DURMA The Winning Force





In our three production plants with a total of 150.000 m², we dedicate 1,000 employees to delivering high quality manufacturing solutions at the best performance-to-price ratio in the market.

From the innovations developed at our Research & Development Center to the technical support given by our worldwide distributors, we all have one common mission: to be your preferred partner.

Present Durmazlar machines with **DURMA** name to the world.







As a total supplier for sheet metal manufacturing with almost 60 years of experience, Durma understands and recognizes the challenges, requirements and expectations of the industry. We strive to satisfy the ever higher demands of our customers by

continuously improving our products and processes while r searching and implementing the latest technologies.









High quality machines designed in R&D Centre

The Winning Force

Fiber Lasers provide innovative solutions

Low operating cost and energy consumption

- Globally recognized high performance components
- Precise cuts and high durability

High profit margin

Perfect results on variety of material Efficient and precise cuts on thick and thin material Low investment and operating costs Modern and compact desing Fast service with remote control



Fiber Laser Technologies

Fiber lasers outshine with its fast cutting and energy efficiency abilities when especially its compared to CO² lasers. Easy use, maintenance and service has been achieved by the high technology of Fiber Lasers. Globally recognized efficient components used in DURMA Fiber Lasers add value to your company.

Rack & Pinion and Linear Motor Motion tecnologies allows us achieve 3G accelaration. We always strive to serve quality, performance and efficiency to our clients.

DURMA Fiber Laser is unrivaled with its rigid body structure, perfect filtration system, compact design, efficiency and user friendliness.

Rack and Pinion Motion System (HD-F Series)

Axes motionis achieved by rack and pinion design. There are not any intermediate load transmitting elements between the motor and the pinion which otherwise could cause precision losses. High precision two-day, hardened helical racks with low clearance make it possible to achieved very high accelaration (synchronized 28 m/ s².), speed (synchronized 170 m/min.) and accuracy (0,05 mm) values.

Linear Motor Motion System (HD-FL Series)

Moving axes are driven by high velocity and accelaration linear motors which are the latest deve lopment in linear technology.

These motors make it possible to achieve very high accelaration (synchronized 35 m/ s².), speed (synchronized 226 m/min.) and accuracy (0,03 mm) values.







Fiber Laser Power Source

Resonator	1.0 kW	2.0 kW	3.0 kW	4.0 kW	6.0 kW	8.0 kW	10.0 kW
Product designation	YLS-1000	YLS-2000	YLS-3000	YLS-4000	YLS-6000	YLS-8000	YLS-10000
Available operation modes			CW, QCW, SM				
Polarization			Random				
Available output power	100-1000 w	200-2000 w	300-3000 w	400-4000 w	600-6000 w	800-8000 w	1000-10000 w
Emission wavelength			1070 -1080nm				
Feed fiber diameter		Available in	single mode, 50, 100,	, 200, 300µm			
Ancillary Options			nternal coupler, Intern n splitter, External 1x4				
Interface	Standard: La	serNet, Digital I/O, A	nalog Control Additior	nal Options: DeviceNe	et or Profibus		

Material (Cutting Capacity)	YLS 1000 (1kW)	YLS 2000 (2kW)	YLS 3000 (3kW)	YLS 4000 (4kW)	YLS 6000 (6kW)	YLS 8000 (8kW)	YLS 10000 (10kW)
Mild Steel	8 mm	12 mm	16 mm	20 mm	25 mm	30 mm	30 mm
Stainless Steel	4 mm	6 mm	8 mm	10 mm	12 mm	14 mm	20 mm
Aluminium (AIMg3)	4 mm	6 mm	8 mm	12 mm	15 mm	18 mm	25 mm

*Standard cutting parameters.

Low Operating Costs

- Low energy consumption
- Low cost per component
- Optimised focal distance for all thickness values
- Maintenance free operation
- Compact design, fast installation
- Rigid body structure, high durability

Laser Cutting Head

The ProCutter offers a complete solution for the laser-based fusion cutting of thin and medium material thickness in the wavelenght range around 1µm. In flame cutting, greater material thicknesses can also be processed while maintaining high standards of quality. The potential of the cutting head is optimally converted into productivity, especially in the case of flatbed and pipe cutting machines, where innovative technologies are combined with proven concepts, providing the best possible performance, range of flexibility and degree of reliability.

The combination of proven technology and optimized design enables processing with up to 10 kW laser power in the nead-infraded range - and gives you reduced installation space and weight at the same time. A robust and dustproof housing ensures a long service life and allows external linear drive accelarations up to 4.5 genabling an efficient cutting operation. High-quality optics and the highest standards of quality in manufacturing and assembly ensure optimum laser beam guidance and shaping with high focal position stability, even at high laser power.

Efficient

ightweight and slim design created for fast acceleration and cutting speed Motorized focus position adjustment for automatic machine setup and piercing work Drift-free, fast-reacting distance measurement Permament protective window monitoring Values displated via bluetooth

Flexible

electable optical configuration, optimized for the range of applications Straight and angled design versions adapted to the machine concept Zoom lens for automatically adjusting the focus diameter Motorized or manual focal position adjustment

User Friendly

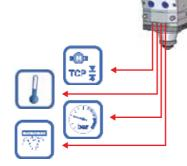
completely dustproof beam path with protective windows LED operating status display

Display of operating parameters via Bluetooth and interface for machine control Monitoring of the piercing process and detection of cutting breaks with CutMonitor









Dynamic laser cutting machines require smart cutting heads for its operations. ProCutter offers a fully-integrated sensor system that monitors the cutting process and provides the relevant information to the user. The ProCutter ensures that each component can be re-manufactured at a high standard of quality.



Focal Length Adjustment: Manual or motorized via machine control



Focusing Lens: High-quality optics I X/Y adjustment I no repositioning I additional protective glass below focusing lens



Protective Glass Cartridge: Protecting the optics against dirt and fume I monitoring of attendance and contamination I tool free, easy change



LED Bar: For immediate display of the current system state (pressure, temprature, drive, contamination)

DURMA



Distance Measurement: Fas, exact, drift-free distance measurement ay any operating temperatures, even at high accelarations External Interface: Output of all sensor data as an analog value, readout the values via Bluetooth®, set of thresholds

Protective Glass of Collimation Unit



CutMonitor: Monitoring of piercing process and detection of cut interruption



Mounting of the head: Easy accessibility from the front



Higher Acceleration on Z-Axis

Lighter and strongly rigid bridge does not allow it to vibrate at high speed and obtain high accurate cutting geometry.

Equipped with world's favorite head "Precitec".


During the construction of the bridge all kind of deformations analyzed and prevented.





Multi Chambers High Efficient Suction System

With the multi chambers high efficient system offers the ability to make an equal amount of suction during the cutting operation of the whole machine cutting area.



Shuttle Table

Integrated shuttle tables are incorporated on the laser machine to maximize the productivity and minimize the material handling times. The shuttle table and pallet change system allows convenient loading of new sheets or unloading of finished parts while the machine is cutting another sheet inside the working area.

The available shuttle tables on all machine models are fully electric and maintenance free: there are no hydraulic oils to handle and the table changes take place fast, smooth and energy-efficient.



Easy Access Side Door

There is standart side door to access the back part of the cutting sheet and correct the cutting parts positions during the operation. This side door also used by the service team of the laser machine when the maintenance will be done.



Scrap Conveyor

The optional lateral automatic scrap conveyors allow the removal of scrap pieces from the working area without the need to interrupt the cutting process. The sideways operation of the short conveyors allow for easy maintenance and trouble-free running.



Bevel Head ± 45 °

Bevel Head for vertical and bevel cuts from 0 $^{\circ}$ to 45 $^{\circ}$. Optimal results provided through the combination of 5 axis interpolation and software . Positive and negative bevel angles in one part.









Control Panel

The Sinumerik 840DSL CNC controller is an efficient 64-bit microprocessor system with an integrated PC. The controller has a Durma operator interface and a complete cutting database for all standard cutting applications. The database includes the cutting parameters for standard materials (steel, stainless steel, aluminium) for common thickness ranges. Based on these reference values the operator can easily improve the cutting quality for different types of materials.

- The laser power is controlled as a function of the path, velocity, time and travel
- 6 MB expanded user memory
- External memory option







Lantek - Metalix

- Advanced optimisation: tools optimisation
- Fast tool way collision protection. Toolway optimisation to prevent damage from possible deformed material
- Writings supported by your operating system can be applied directly on the material to be cut
- Cutting direction, clockwise or opposite is supported
- Advanced corner applications provide perfect corners and soft cutting.
- Fillets, cooling, slowing down, circulation
- Shared Cuttings: This function is especially useful for thick plates and reduces the need of marking holes during cutting
- Automatic entry point
- Fully automatic cutting
- Z-Axis control

Lantek



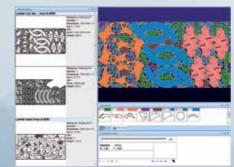


Metalix





Metalix MT Software



Experience The Difference of DURMA HD-FL

Chiller

DURMA Laser power source and cutting head is chilled with specially designed, low energy consuming, high efficient chiller unit.

Filter

Shuttle Table

Protective Measures



HD-F / HD-FL FIBER LASER

	3015	4020	6	020	8020	12020	
X Axis	3060	4100	6	150	8200	12200	mm
Y Axis	1530	2100	2	100	2100	2100	mm
Z Axis	160	185		185	185	185	mm
Max. Sheet Size	3048 x 1524	4064x2032	6096	6x2032	8128x2032	12192x2032	mm
Max. Sheet Weight	200	200	2	200	200	200	Kg/m²
	Racka	&Pinion HD-F			Lineer System	HD-FL	
X Axis		120		160			m/min.
Y Axis		120		160			m/min.
Synchronous		170		226			m/min.
Acceleration		28		32			m/s²
Positional Accuracy		±0,05			±0,03		mm
Repeatability		±0,05			±0,03		mm

User Friendly Ergonomic

ic Eff

L.

DURMA HDFL3015

HDFL3015



HD-FS FIBER LASER

	HDFS 3015	
X Axis	3100	mm
Y Axis	1550	mm
Z Axis	125	mm
Max. Sheet Size	3048x1524	mm
Max. Sheet Weight	200	Kg/m ²
	Rack&Pinion	
X Axis	100	m/min.
Y Axis	120	m/min.
Synchronous	158	m/min.
Acceleration	16	m/s²
Positional Accuracy	±0,05	mm
Repeatability	±0,05	mm

Why HD-FS Smart?

HD-FS Smart lasers are designed like HD-F series using same components. It is specifically designed for businesses that care about floor space. Loading and Unloading requires less effort in situations where shuttle table is not necessary.

HD-FS Smart Fiber Lasers make differences with speed, high quality components, efficiency and industrial design.






HD-F / HD-FL BH Pipe and Profile Cutting







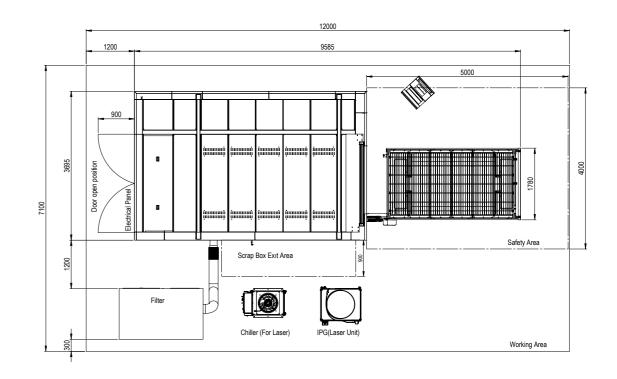


Pipe and tube profile rotation system Pipe diameter capacity of Ø30 up to Ø400 Square profile capacity of 250x250 Fume extraction connection Adjustable support units for pipe and tube profile



Shapely pipe cutting Shapely cutting on all faces of tube profile.

	Tube – Profile Cuttin	g Technical Features
Cutting length	mm	3000mm (Chuck 6.000 mm yoluyla)
Maximum tube loading	Kg/m	120
Laser power supply	IPG	1-10 kW
Working diameter	in./max.	Ø30 / Ø400
Max. tube thickness	mm	Up to 12 mm depending on material and laser power
Square profile cutting	Max.	250x250 mm
Max. positioning speed X / Y	m/dk.	100
Positioning accuracy	mm	+/- 0,5 / 1000
Repeatability	mm	0.1
Materials		Normal Sheet/ Stainless steel / Aluminum / Virgin / Brazen
Cutting head	-	Precitec
Dust extraction and filter	-	Available
Axis motors	-	Conductivity unit
Electrical equipment	-	Siemens veya Telemecanique
CNC control	-	Conductivity unit
Software	-	Lantek Flex3d Tube
Network card	-	Optional



19

SPECIAL APPLICATIONS Turkey's Biggest and Fastest Laser

Cutting Lenght Cutting Width	20.000 mm 3.000 mm
	5.000 mm
Power Source	6 kW





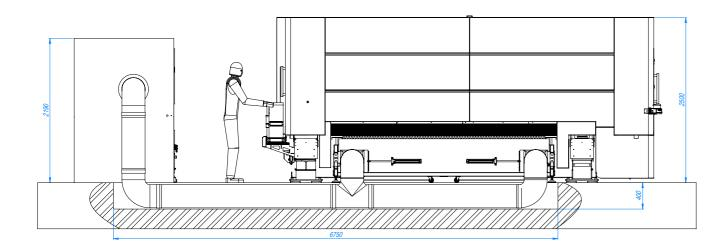
HD-F 20030 Technical Specif	ïcations
Y Axis maximum speed	100 m/min
U Axis maximum speed	15 m/min
X axis maximum speed	100 m/min
Y axis maximum acceleration	1 g
U axis maximum acceleration	0.1g
X axis maximum acceleration	1 g
Positioning accuracy 15 mt. x 3 mt.	0.05 mm/1.5m
Positioning accuracy 15 mt. x 3 mt.	0.05 mm
Y axis moving bulk	50 kg.
U axis moving bulk	3500 kg.
X axis moving bulk	450 kg.

Automatic Sheet Loading & Unloading Unit Automatic solutions for your business

Manual Loading and Unloading

Mini - Server Loading and Unloading

Tower- Server Loading and Unloading







23



HD-FA 5 AXIS LASER



25

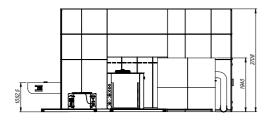
Reliable Brand

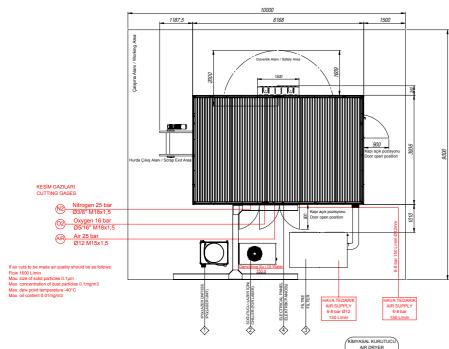
THE 5 AXIS FIBER LASER SYSTEM FOR AUTOMOTIVE AND AEROSPACE INDUSTRY

DURMA 5 axis fiber laser system will be your best partner for automotive and any other high-sense and 3D complex part production. +%25 increased processing space due to same concept machines. For gratify cutting performance, strong machine frame and rotary table provide best quality.



- Modern and Compact Design
- Easy to use Fixture
- Globally High Performance Components
- High Quality 3D Cutting
- Low Energy Consumption
- Faster, Reliable, Efficient





HD-FA TECHNICAL SPECIFICATIONS

X axis stroke	3.000 mm
Y axis stroke	1.500 mm
Z axis stroke	650 mm
B axis	±135°
C axis	±360°xn
Max. Synchronous Speed	173 m/dk.
Max. Synchronous Acceleration	1,73 G
Positional Accuracy	±0.08 mm
Repeatability	±0.08 mm


MACHINE SIZES

Machine Size	6168 mm x 39
Working Area	9.000 mm x 10
Rotary Table's Door Length	4.000 mm
Machine Weight	16.000 kg

CUTTING THICKNESS

CUTTING THICKNESS				
Power	2 kW	3 kW	4 kW	
Mild Steel (mm)	12	16	20	
Stainless (mm)	6	8	10	
Aluminum (AIMg3) (Mmm)	6	8	12	
Brass (mm)	6	8	10	
Copper (mm)	3	5	6	
CUTTING HEAD				
Туре	3D			
Focus	Automatic			
CONTROL UNIT				
CNC	SIEMENS SINUME	RIK 840D SL		
Screen	15" Touch panel			
FILTER				
Capacity	2.500 m³⁄h - 4	kW		
CHILLER				
Chiller for 2 kW	IPG LG 71			
Chiller for 3 kW	IPG LG 170			
Chiller for 4 kW	IPG LG 171			





936 mm h= 3700 mm 10.000 mm (Secure area)



HD-FO FIBER LASER

User Friendly Ergonomic Efficient




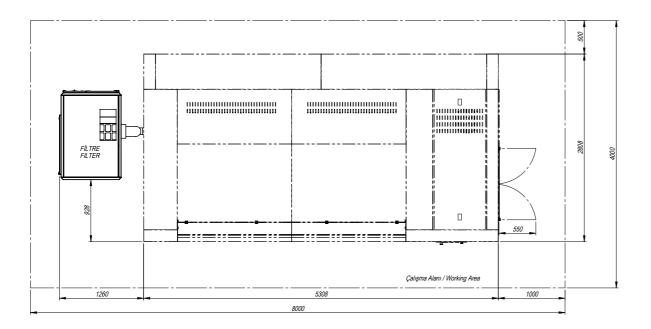


Specifically designed that care about floor space

HD-FO Fiber Lasers make differences with speed, high quality components, efficiency and industrial design. Loading and Unloading requires less effort in situations where shuttle table is not necessary.

- User Friendly
- Low Operating Costs
- Fast Movable Upper Cover
- Easy Access To Cutting Area
- Compact Bridge Design
- Easy Transport





Screen

HD-FO TECHNICAL SPECIFICATION	S	
Max. sheet size	3.048 x 1.524 r	nm
Max. sheet weight	200 kg/m²	
Z axis stroke	125 mm	
Max. Synchronous speed (X-Y)	141 m/dk.	
Max. Acceleration (X-Y)	14 m/s²	
Positional Accuracy	±0.05 mm	
Repeatability	±0.05 mm	
MACHINE SIZES		
Machine Size		8mm x 2810mm h= 1860mm 2mm (with filter unit)
CUTTING THICKNESS		
Power	1 kW	2 kW
	1 kW 8	2 kW 12
Power		
Power Mild Steel (mm)	8	12
Power Mild Steel (mm) Stainless Steel (mm)	8	12 6
Power Mild Steel (mm) Stainless Steel (mm) Aluminum (AIMg3) (mm)	8 4 4	12 6 6
Power Mild Steel (mm) Stainless Steel (mm) Aluminum (AIMg3) (mm) Brass (mm)	8 4 4 4	12 6 6 6
Power Mild Steel (mm) Stainless Steel (mm) Aluminum (AIMg3) (mm) Brass (mm) Copper (mm)	8 4 4 4	12 6 6 6
Power Mild Steel (mm) Stainless Steel (mm) Aluminum (AIMg3) (mm) Brass (mm) Copper (mm) CUTTING HEAD	8 4 4 4 2	12 6 6 6 3
Power Mild Steel (mm) Stainless Steel (mm) Aluminum (AIMg3) (mm) Brass (mm) Copper (mm) CUTTING HEAD Focus Distance	8 4 4 4 2 125 mm	12 6 6 6 3

19" Touch panel

SPECIAL APPLICATIONS

Fast on Service and Spare Parts

DURMA provides the best level of service and spare parts with qualified personnel and spare parts in stock. Our experienced and professional service personnel are always ready at your service. Our professional training and application enriched courses will give you an advantage to use our machinery.



Industrial Machines



Steel Service Center









Lighting and Energy Poles



Consultancy






After Sales Service





Training








PANEL BENDER







PRESS BRAKE



PLASMA



L ANGLE PROCESSING CENTER



TUBE LASER CUTTING



IRON WORKER



POWER OPERATED SHEAR




ROLL BENDING





VARIABLE RAKE SHEAR



FIBER LASER





PROFILE BENDING

CORNER NOTCHER



Today, Tomorrow, Forever..



Durmazlar Makina San. ve Tic. A.Ş.

OSB 75. Yıl Bulvarı Nilüfer-Bursa / Türkiye P: +90 224 219 18 00 F: +90 224 242 75 80 info@durmazlar.com.tr

www.durmazlar.com.tr



Durmazlar Makina San. Tic. A.S. has right to change catalogue values and machine technical details without notice.

EN 2019/01/V10

